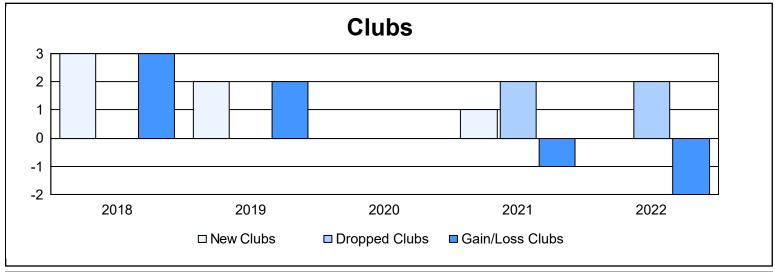
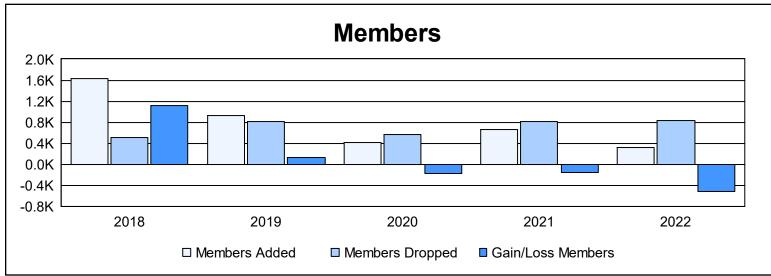
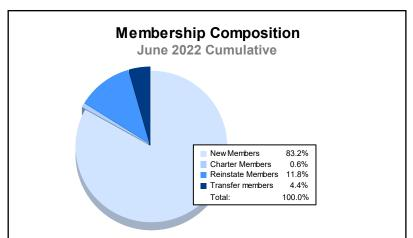
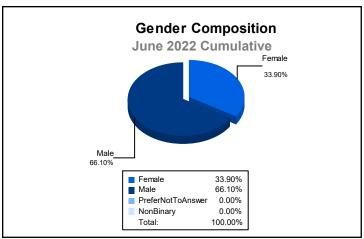
District 300C1 As of June 2022 Cumulative

Year	New Clubs	Dropped Clubs	Gain/ Loss Clubs	New Members	Charter Members	Reinstate Members	Transfer Members	Total Member Added	Total Members Dropped	Gain/ Loss Members
2017-2018	3	0	3	1,496	96	29	6	1,627	508	1,119
2018-2019	2	0	2	789	88	42	12	931	806	125
2019-2020	0	0	0	356	3	34	11	404	573	-169
2020-2021	1	2	-1	536	42	52	30	660	810	-150
2021-2022	0	2	-2	267	2	38	14	321	835	-514
Average	1	1	0	689	46	39	15	789	706	82









MBR0065 Page 2 of 2 9/12/2022 2:35:20PM